Seasonal dynamics of zooplankton resource use efficiency in hyper-eutrophic Shelburne Pond

Brian O'Malley, Hannah Weiss, and Jason Stockwell Rubenstein Ecosystem Science Laboratory, University of Vermont, Burlington, VT USA (<u>bpomalle@uvm.edu</u>)

Introduction

- Zooplankton (ZP) link algae to higher trophic levels and are bioindicators of aquatic ecosystem health.
- Cyanobacteria can dominate algal communities in eutrophic and hyper-eutrophic lakes during summer.
- Most ZP are inefficient consumers of cyanobacteria.
- **Resource use efficiency (RUE)** is the ratio of ZP to algae biomass and is a relative measure of energy transfer from one level to the next.
- We hypothesized that RUE would be maximized before and after summer, when relative abundance of cyanobacteria to other algae groups is comparatively low.

Methods

- ZP collected from Shelburne Pond, VT (Fig. 1) ~weekly from April '14 to April '15. Two replicate samples were collected per date.
- Used a 64-μm mesh plankton net towed vertically through the water column (Fig 2).
- Individuals identified to species or genus except for immature stages (Table 1), counted, and measured for length (Fig. 3) to estimate ZP density (#/L) and biomass (µg dry/L).
- Water quality metrics were measured with a YSI-Sonde profiler at 0.5m depth intervals.
- Chl *a* and phycocyanin (cyanobacteria pigment) fluorescence measured in relative frequency units (RFU) are used as proxy for relative abundance of primary producers:



RUE = $ZP_{Biomass}$ / (Chl *a* + Phycocyanin)



Table 1. Summary of life history characteristics of common ZP taxa observed in Shelburne Pond.

Таха	N
Acanthocyclops brevispinosus	
Calanoid copepodid	
<i>Ceriodaphnia</i> spp.	
Chydorus spp.	
Cyclopoid copepodid	
Daphnia mendotae	
Diaphanosoma spp.	
Mesocyclops edax	
Skistodiaptomus pallidus	

Fig. 1. Location of Shelburne Pond, VT (left) and position of the monitoring site used for sample collections (right)


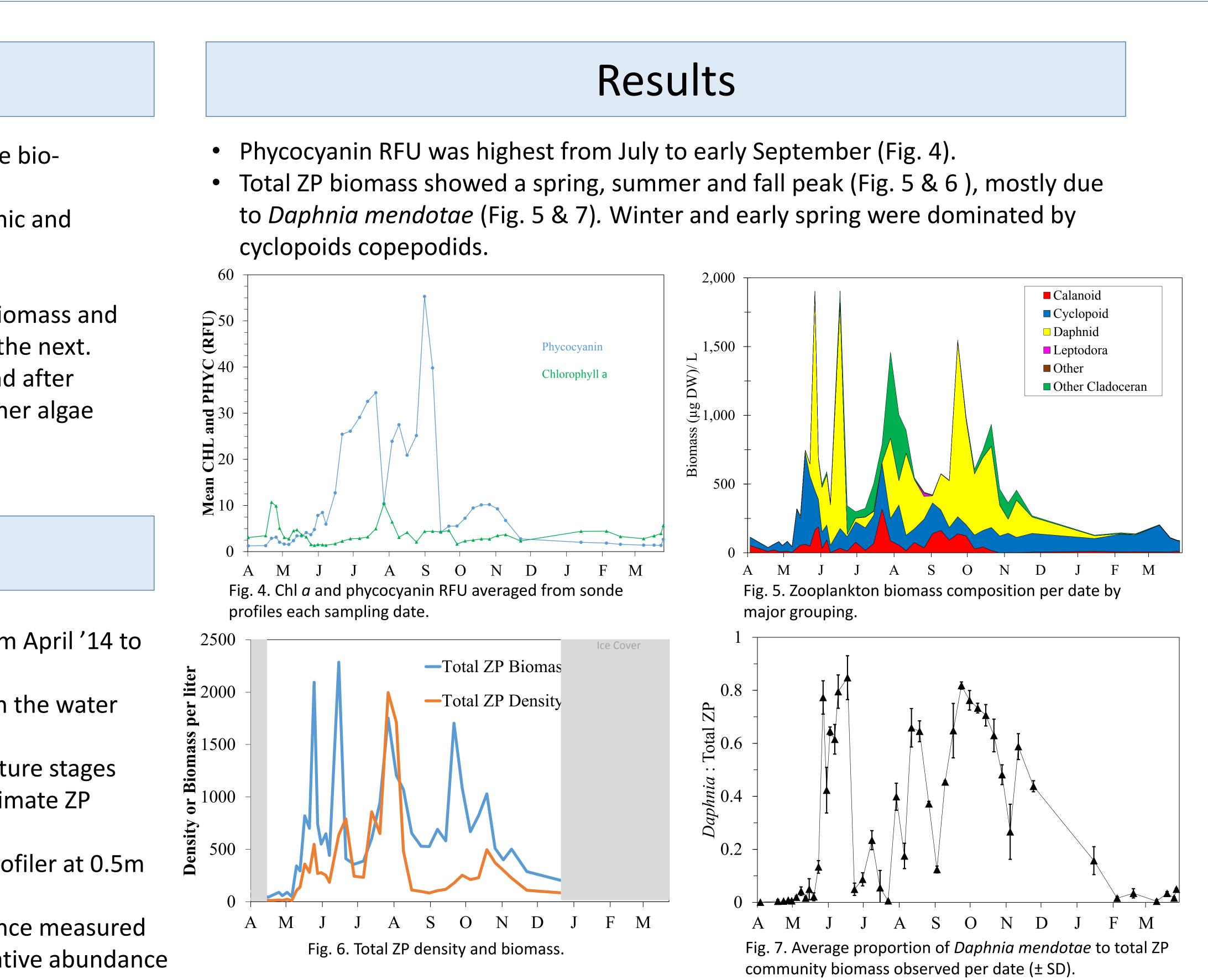


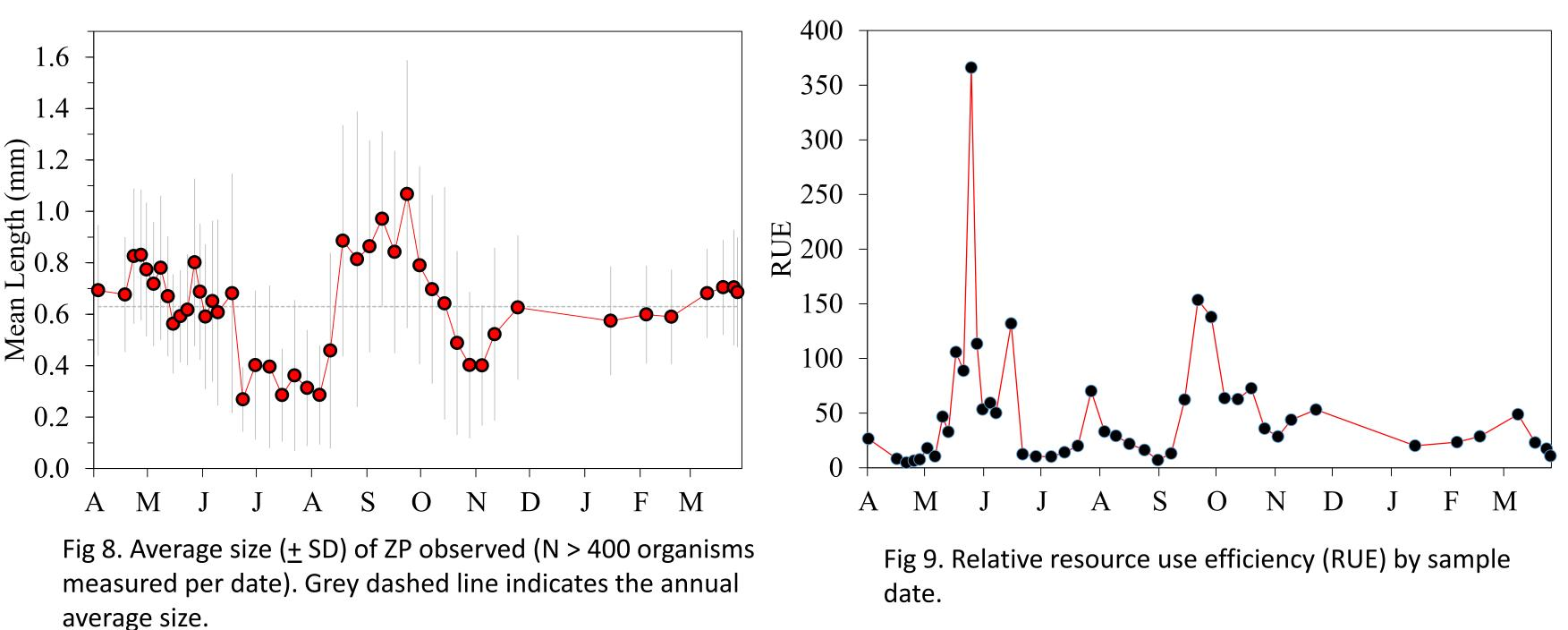
Fig. 2. Sample Collection on Shelburne Pond (left) and female Acanthocyclops brevispinosus (right; source: USGS copepod key).



Fig. 3. Dissecting microscope equipped with digitizing tablet for ZP enumeration and measurements.



Daphnia mendotae.



- RUE was highest at intermediate temperatures observed during spring and fall, corresponding to peak *Daphnia* biomass (Fig. 9 & 10). RUE was lowest following ice-out during April, and also at high temperatures during
- late summer (Fig. 10).

- Abundance May June, October August August Mav June, Oct July July, Septemb

• ZP average size was lowest during late June-August when *Chydorus* spp. became abundant (Figs. 6 & 8). Average size was highest in fall months due to larger-sized





by the Lake Champlain Research Consortium and Vermont EPSCoR (NSF Grant EPS-1101317).

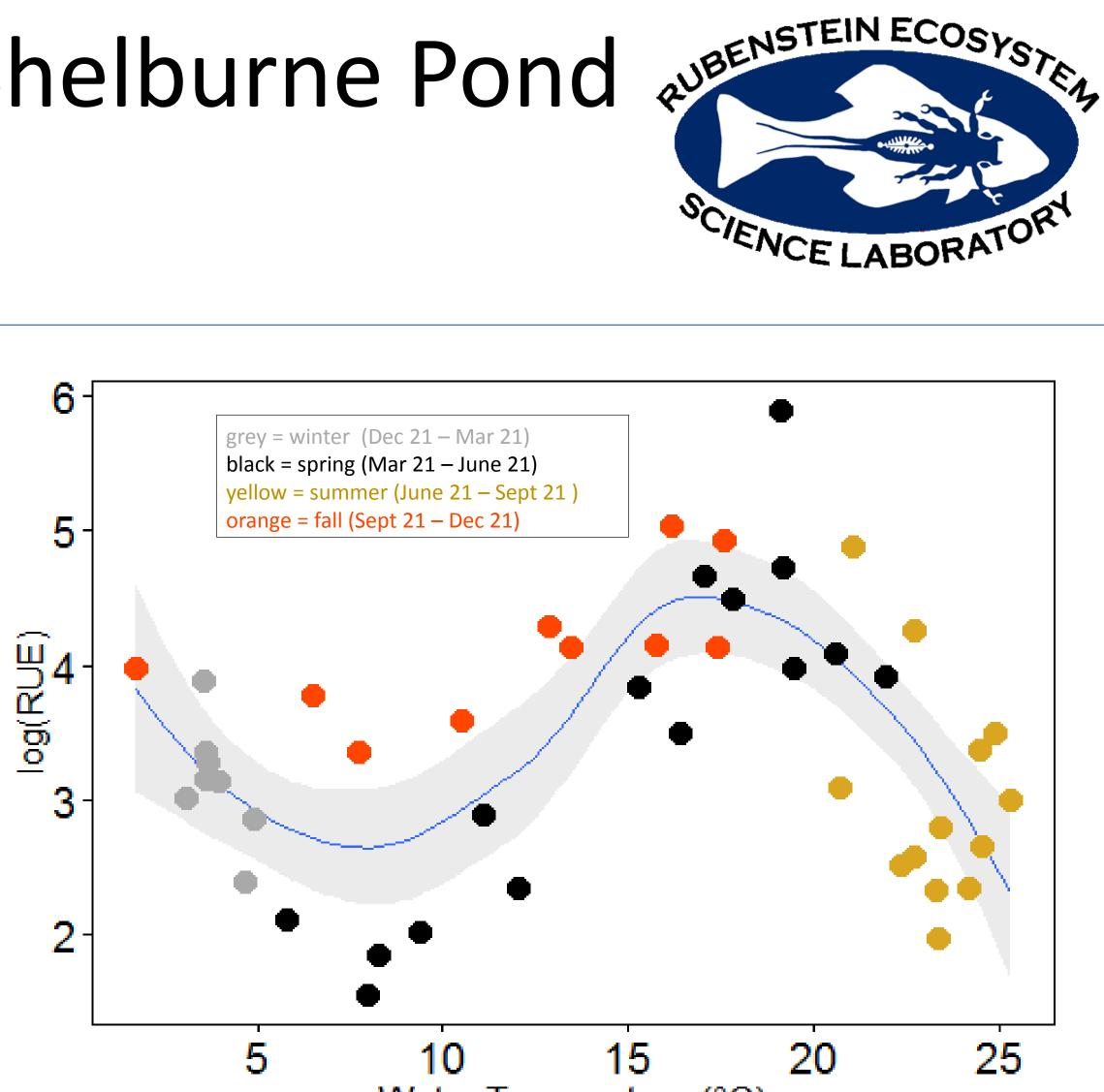
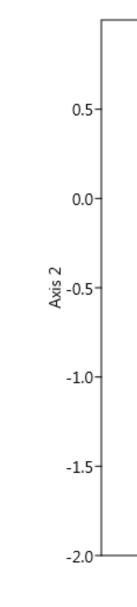



Fig. 10. Log RUE as a function of water temperature. A smoothed loess trend line (blue) was fit to the data for visualization and the grey ribbon represents 95% confidence interval.





Water Temperature (°C)

• CCA ordination indicates that winter and early spring communities are similar, and that late spring and fall communities are also distinct (Fig. 11).

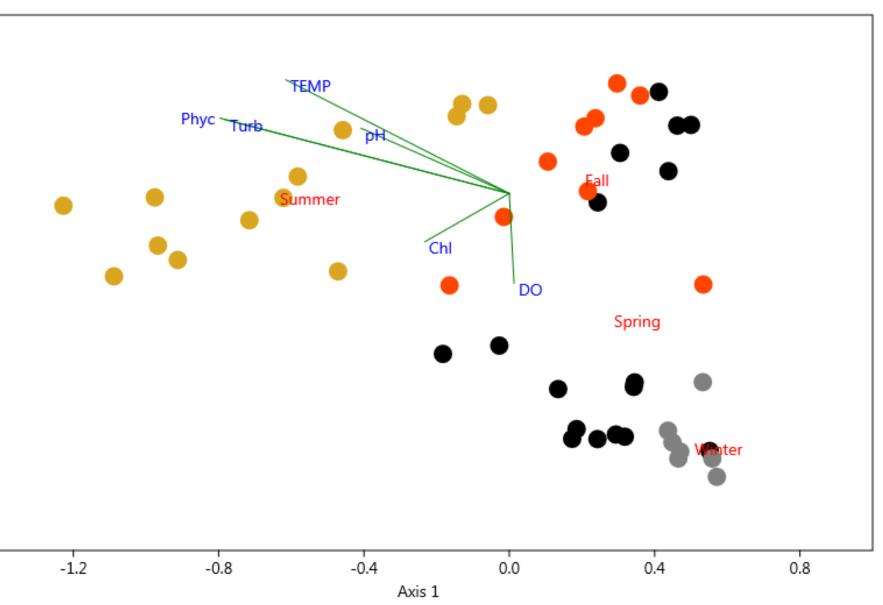


Fig 11. CCA ordination of community biomass composition and environmental variables over the study period. Colors are coded to the following seasons (grey = winter, black = spring, yellow = summer, orange = fall).

Discussion

RUE was maximized before and after summer, consistent with our hypothesis. Summer represents a generally inefficient time period for ZP.

RUE was higher during winter than early spring following ice-out when water temperature was cool and phytoplankton production was low.

Ongoing collections will provide further evaluation of the relationship between ZP biomass conversion and the main biotic and abiotic parameters influencing the relative efficiency of energy transfer.

